### **GENERAL DYNAMICS** Mission Systems



# **PitBull® Executive Training**

GENERAL DYNAMICS Mission Systems

©2018 General Dynamics Mission Systems

# Scope of Presentation

- Basics principles
  - multilevel security (MLS) and cross domain solution (CDS)
  - protection levels
  - operating system security
- PitBull
  - what PitBull is and how it fits into the cybersecurity landscape
  - what features are included in PitBull
  - how PitBull is used to protect and enable
  - how PitBull impacts software and system design

# PitBull at a Glance

- PitBull is Linux distribution that ...
  - is based on and compatible with RHEL (Red Hat Enterprise Linux)
    - currently RHEL 6, RHEL 7-based release in 2018
    - includes some significant kernel modifications
  - is extremely hardened to protect all aspects of the system
    - the system, software applications, and data
    - windowed environments and GUIs
    - user and administrator accounts
    - network access and usage
  - has **new security capabilities** that enable complex, secure architectures
    - full BLP MLS mandatory access control
    - Biba integrity, roles, privileges and other controls
  - is used as
    - a GUI-based desktop (thick client or thin client)
    - a network server for browser-based user access to services
    - a server for hosting files services, mail, chat, databases, etc.



# **Basic Principles and Terms**



# **Basic Principles - CDS**

A CDS is a controlled interface which operates between two security domains. The Unified Cross Domain Services Management Office (UCDSMO) defines three cross domain solution categories:



Data Transfer Solutions: These interconnect networks or information systems that operate in different security domains and transfer information between them.



Access Solutions: These provide simultaneous visualization of information from multiple security domains via a single workstation without any data transfer between the various domains.



Multilevel Solutions: These store and process information from different security domains of various security classifications and permit access and relabeling based on user clearances and authorizations

# **Multiple Security Domain Architectures**

#### **Multiple Security Levels**

- Physical separation of systems & data
- Multiple computers, multiple networks
- No transfer of data between systems



#### System High

- Data Transfer Solution
- No separation of data
- All data treated becomes System High



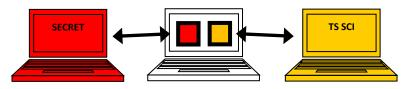
Personnel must all be cleared at highest level Expensive point to point guards

MSL SH

#### MILS MLS

#### **Multiple Independent Levels of Security**


- Data Access Solution
- Can see data from different classifications
- Hypervisors, remote desktops
- Interact with remote systems / data



Cannot move data with guard

#### **Multilevel Security**

- Store multiple classification levels on one system
- Data retains original classification level
- Logical separation of multilevel data
- Not all users are cleared for all data
- Access only data at your clearance level or below



# **Basic Principles - MLS**

- Multilevel security is a form of security that allows a system to do the following:
  - simultaneously import, export, process, and store data at different security classifications, compartments, and releasabilities
  - simultaneously be connected to multiple networks that have different security classifications, compartments, and releasabilities
  - allow multiple users with difference clearances to use the system simultaneously
  - allow users to access the system without being cleared for all the data being stored on or processed by the system
- NOTE:
  - This is NOT done by isolating the different classifications, such as with virtual machines
  - Directories, desktops, network connections, and other resources are shared, not necessarily assigned a single classification or polyinstantiated

### **Mandatory Access Control**

- System defines and enforces a system-wide MLS policy
  - as set up by system administrators
  - file owner cannot change MAC settings without being authorized
  - file owner cannot grant access to other users
- System enforces MLS access
  - based on level of security, represented by a sensitivity label (SL)
    - every subject has an SL
    - every object has an SL
  - system compares subject SL with object SL to determine access
  - controls read, write, execute access
  - implements the Bell-LaPadula Model for information flow control

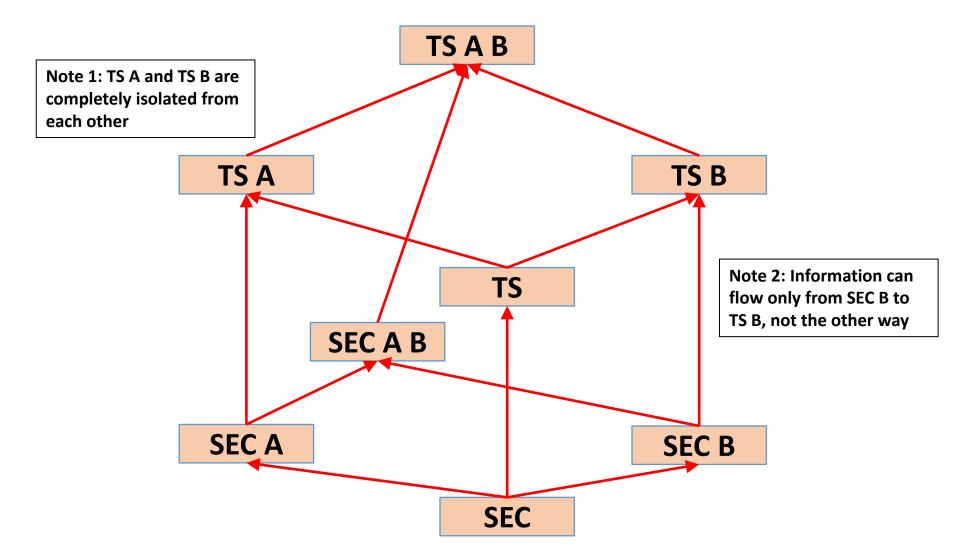
# BLP Model Strong \*-property

- "Read down, write equal" MAC policy
- Read examples:
  - SEC A B can read UNC, SEC, SEC A, SEC B, SEC A B
  - TS A can read UNC, SEC, SEC A, TS, TS A
  - TS A cannot read SEC A B, TS A B
- Write examples:
  - SEC A can only write to SEC A, not to SEC or TS
  - TS A B can only write to TS A B, not to TS or SEC A B
- Policies are transitive

### $X \to Y \quad \& \quad Y \to Z \quad \Rightarrow \quad X \to Z$

• This results in both one-way data flows and isolation capabilities

# Information Flow in the BLP Model



# Multilevel vs. Single-level Applications and Processes

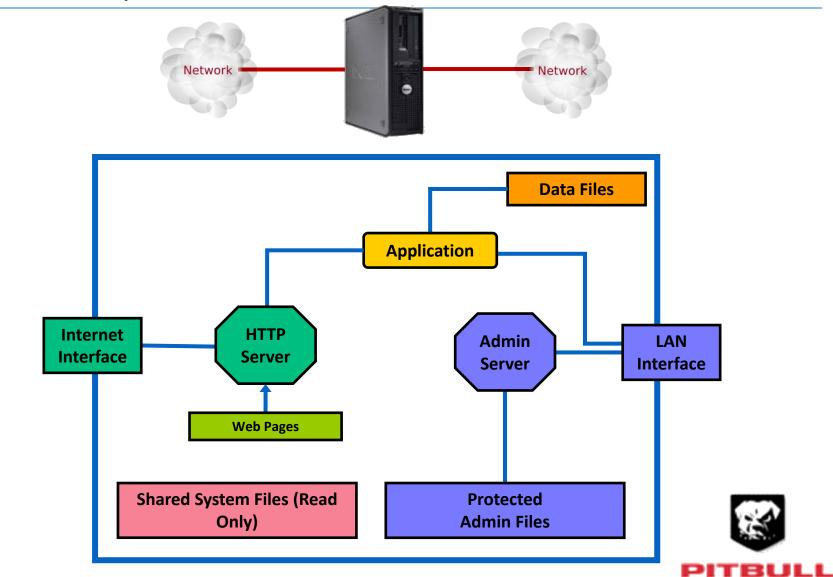
### • A multilevel application

- is aware of its own label
- accesses data at multiple levels
- may change its own label or the label of data
- can override some MAC controls (has privilege)
- must undergo significant testing and IA analysis

### A single-level application

- thinks it is running on a non-MLS system
  - does not use any MLS-specific libraries
  - includes all COTS software
- cannot override any MLS security
- is subject to the MAC/BLP model rules
  - can read down, write equal
- does not have any MAC override privileges
- general requires little or no IA analysis

# **MLS/Compartmented Protection**



# Multiple Security Domain Architectures Comparison

<b>CDS Features and Capabilities</b>	Non CDS (MSL)	(System High)	ACCESS (MILS)	ENTERPRISE (MLS)
File transfer across security domains	X	•	X	
Single terminal access to files on different security domains	X	X	•	•
Email transfer across security domains	X	•	X	•
Single terminal access to email on different security domains	X	X	•	•
Use local native mail client	•	X	•	•
Local multilevel applications accessing multiple security levels of data simultaneously	X	X	x	•
Remote desktop interface to multilevel data	X	X	•	•
Thin client interface to multilevel data	X	X	•	•
Web interface to multilevel data	X		X	•
Objects (file data, devices, network packets) tagged/labeled at security level	X	X	X	•
Multiple security levels of data on local device, multilevel file system & multilevel database	X	X	X	•
Multilevel chat across security domains	X		X	•

### **Protection Levels**

- PLs are defined in DCID 6/3
  - Director of Central Intelligence Directive 6/3: Protecting Sensitive Compartmented Information Within Information Systems (May 2000)

Protection Level	Lowest Clearance	Formal Access Approval	Need To Know
1	At Least Equal to Highest Data	All Users Have ALL	All Users Have ALL
2	At Least Equal to Highest Data	All Users Have ALL	NOT ALL Users Have ALL
3	At Least Equal to Highest Data	NOT ALL users have ALL	Not Contributing to Decision
4	Secret	Not Contributing to Decision	Not Contributing to Decision
5	Uncleared	Not Contributing to Decision	Not Contributing to Decision

# Protection Levels: What They Really Mean

• Here is a description of what each PL means in practical terms and what kind of operating systems are needed for each level.

Protection Level	Clearance/Approval Status	Operating System
1	Everyone on the system is cleared and approved to see everything on the system	No operating system requirements for security enforcement except for login
2	Everyone on the system is cleared and approved to see everything on the system, but we want to limit access to some things by some users	Standard commercial operating systems with the ability to have users control access to their own files
3	Everyone on the system is cleared to see everything on the system, but not everyone is approved to see everything, so we must enforce a formal need-to-know policy	Standard commercial operating systems with strong configuration and extra tools to limit access to files based on a need-to-know policy redhat
4	Not everyone is cleared to see everything on the system, but the range of clearances is typically SEC with releasabilities or TS with compartments, but sometimes UNC-SEC or SEC-TS might be approved	Operating systems that have a "mandatory access control" (MAC) capability built into them to restrict access by users to files, networks, and other objects based on the users' clearances
5	Not everyone is cleared to see everything on the system and the system can support essentially any collection of user clearances on the system simultaneously	Operating systems that have MAC built into them plus are designed with high assurance separation and hardening

# **PitBull Overview**



# PitBull Summary

- PitBull Trusted Operating System is a commercial software product that has enhanced standard Red Hat Enterprise Linux (RHEL) into an operating system that is:
  - highly secure
  - multilevel
  - compatible
  - flexible
  - feature-rich

- PitBull is sold by General Dynamics as a separate, stand-alone product for the government and commercial markets
- PitBull has been bundled by third party companies as part of their product line



# What PitBull Is Not

- PitBull isn't *encryption*
- PitBull isn't a *firewall* 
  - but it does include advanced networking filtering
- PitBull isn't *intrusion detection* 
  - but it *does* include tools to detect changes to files
- PitBull isn't *system access control* 
  - but it *does* include enhancements to the login subsystem
- PitBull isn't *virus scanning*
- PitBull isn't system hardening
  - but is *does* significantly harden a system

# What PitBull Is

- PitBull is a *multilevel security (MLS)* operating system *software* product
- PitBull modifies and enhances the *operating system* (kernel) so that the OS has more security features
- PitBull includes security functionality *outside the kernel* as well (e.g., enhanced login, password, integrity checking)
- PitBull includes *utilities* to configure and manage its security features
- PitBull...
  - Prevents any bug in any program from damaging the underlying system
  - Controls what network resources can be used by each program
  - Limits all user and administrator accounts
  - Enforces a security policy on a system of malicious software

# **PitBull History**

- Original technologies developed in 1988 (DIA/CMW)
  - Harris Corporation, Addamax, Argus, Innovative Security, General Dynamics
- Ported to 30+ operating systems from 1992 to 2012
- First commercial installation: Credit Suisse (1997)
- Over 50 commercial installations by 2005 in Europe, North America, Asia
- ITSEC evaluations (UK) in 1997 and 1999
- CC evaluations (Ger. BSI) in 2006 and 2007
- On Solaris 2.4 (1994) through Solaris 10
- AIX PitBull technology sold to IBM in 2005 (now Trusted AIX)
- Ported to Red Hat Enterprise Linux (RHEL) in 2012

# **PitBull Export Issues**

- PitBull is subject to Department of Commerce EAR controls
  - Export Administration Regulation (EAR)
  - It is Export Control Classification Number (ECCN) 5D992.c mass market software
- PitBull can be exported essentially to any place that Red Hat's RHEL can be exported
  - subject to end-use and end-user as required by the EAR

# **Evaluations and Accreditations**

- NCSC/DIA Evaluation B1/CMW
  - 1989-1993
  - completed through TRB phase
  - evaluated on SVR4 Unix
- Evaluated under ITSEC to F-B1/E3
  - 1996 and 1999; two certificates each
  - included networking and MLS GUI
  - evaluated on Sun Solaris
- Evaluated under Common Criteria
  - 2006 and 2007 LSPP/EAL4+
  - evaluated on IBM AIX
- Included in accreditations to PL4
  - base for NSA/DIA accreditations
  - four configurations of MLS desktop
  - accredited on Sun Solaris and RHEL (Linux)
  - both SABI and TSABI

ик <u>т</u> sec	Ī
UK IT SECURITY EVALUATION AND CERTIFICATION SCHEME	
CERTIFICATE No 96/73a	
This is to certify that	
ARGUS B1/CMW	
Version 1.2 for Solaris 2.4	
running on Zenith Z-Station GT Model 540E	
has been evaluated under the terms of the UK ITSEC Scheme and complies with the requirements for: E3 - Assurance Level F-B1 - Functionality Class	
date 21th Incursion 1960 signed	
R. PIZER Head of the Certification Body	
dti	
	[



# **Primary Security Enhancements**

- Compartmentalization (MLS)
  - Supports 32,767 levels and 4096 compartments
  - Uses MITRE LabelEncodings file
- Privilege
  - Superuser replaced with hierarchical privilege mechanism
- Authorizations/roles
  - Site definable roles for all applications and tools
  - Enhanced functionality/security for apps based on role
- Network extensions
  - Tight integration of network MLS with OS mechanism
  - Labeled network packets and MLS NFS
  - Polyinstantiated ports

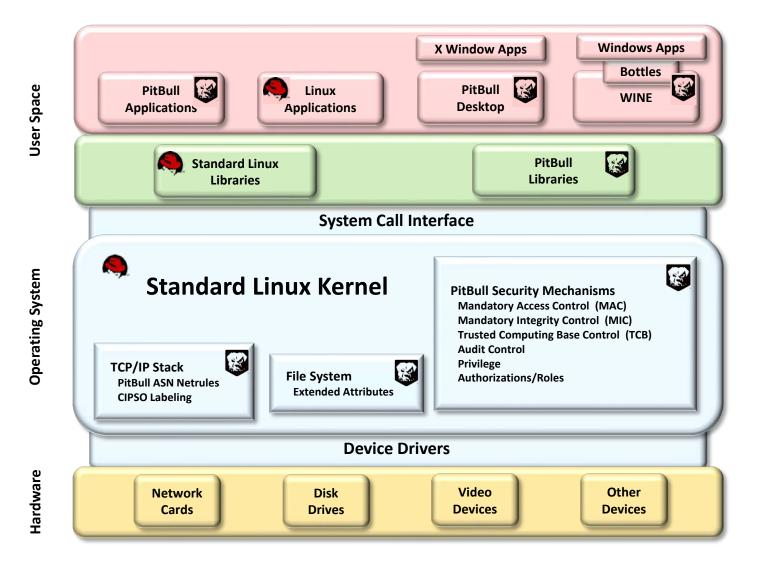
## **Other Security Features**

- Trusted computing base (TCB) protection
  - Special controls for protecting system resources
- MLS windowing system
  - Full MLS in X window
  - MLS cut-and-paste with upgrade/downgrade
- System integrity tool
  - detects changes in file attributes and checksums
- Four-eyes login mechanism
  - Can require two administrators to be present for login
- Printer subsystem enhancements
  - MAC enforcement; header/footer & banner/trailer support

# PitBull Architecture



# **PitBull Architecture**



# **Operating System Modifications and Extensions**

- The operating system has been modified
  - extended attributes on file systems, processes, IPC
  - privilege mechanism replacing all root checks
  - authorizations/roles for access to executables
  - non-overridable privilege and authorization limits
  - modes of operations: configuration and operational
  - virtualized directories based on MAC labels
  - network stack enforces MAC security and CIPSO labeling
  - polyinstantiated ports
  - audit enhancements: events, content, protections
- Not rule-based
  - support for 32K classifications and 4096 compartments

# Support for Extended Security Attributes

- On a file system
  - PitBull uses extended attribute functionality of file systems
  - PitBull adds security information on a per-inode basis
  - File systems without support for extended attributes can still be supported
- On a process
  - The Linux per-process kernel "cred" structure has been expanded
  - Each process now has many more security attributes

- type of object
- owner/group
- permission bits
- modification time
- number of links
- size
- ptr to extended attr
- ptrs to disk blocks
  - [ implicit inode number ]



#### Process Table Entry

- ptrs to parent, sibling, children
- process ID (pid)
- signal tables
- ptr to cred structure \_
- ptr to u\_area
- ptrs to memory
- resource statistics

Not standard Linux Added by PitBull

- Credential Structure
- real, effective, saved user/group IDs (uid/gid)
- supplementary groups
- audit ID
- sensitivity label
- min & max clearance
- integrity label
- integrity clearance range
- privilege vectors (4)
- process security flags
- limiting auth set

# **Use Cases**



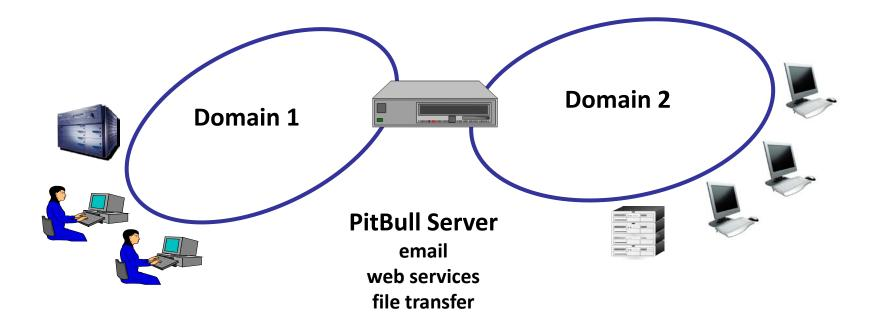
# The Power of PitBull



- Two users logging in can see different views of the system depending on their accounts and the way they've logged in
- The system can safely store and process data that can never be accessed by or shared with some users (or apps)
- The system can guarantee that users (and apps) on the system can only get access to specific system and network resources
- Multiple instances of commercial software can be run simultaneously from a single installation even if the software wasn't designed to do so
- Administrators have total control over how all users and apps can communicate and share data through all mechanisms
- Multiple data flows can be forced through a preselected sequence of processes and applications.
- All of these hold even when running untested, untrusted, potentiallycompromised software

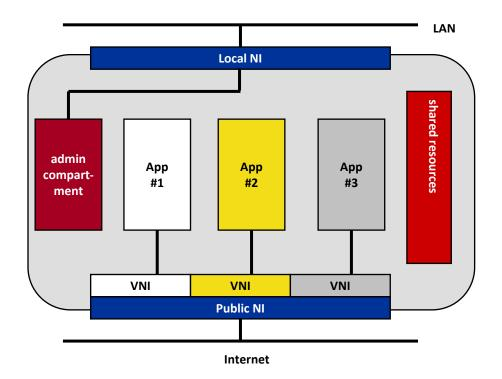
# Use Case #1: Multidomain Servers

- Multiple networks can connect to a single server
- Domains can be isolated or hierarchical
- No "leakage" between domains
- Same file names / URLs can resolve to different files
  - using partitioned directories



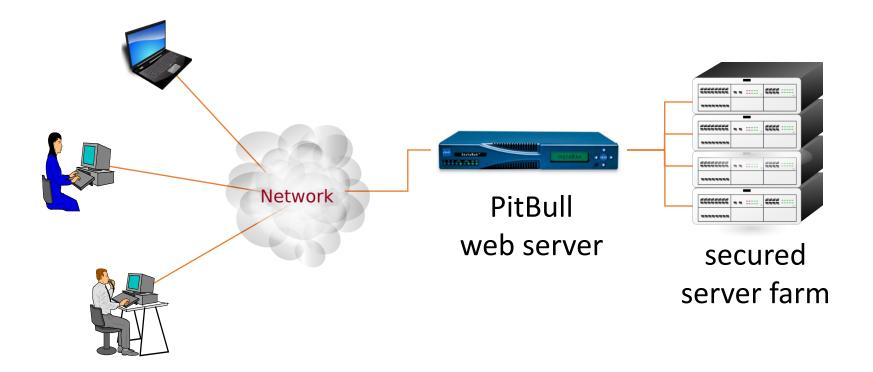
## Use Case #2: Polyinstantiated App Servers

- Multiple instantiations of a single installed app
- App files are part of one administrative file system
- No danger of cross attack or data compromise



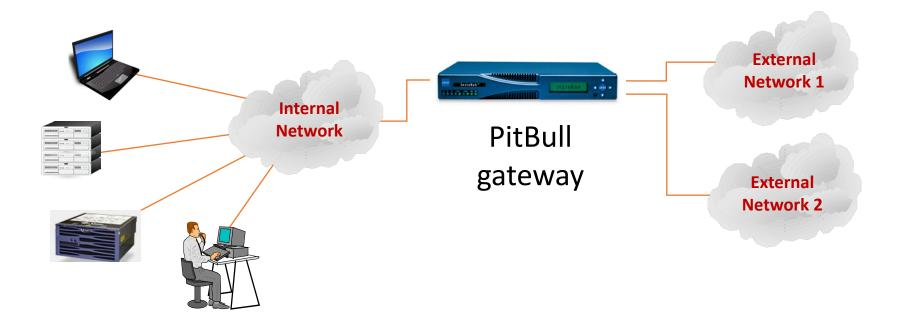
## Use Case #3: High Security Web Servers

- Web apps on server are isolated from each other
- Front end / back end are strongly separated
- Strong protection against sophisticated attacks



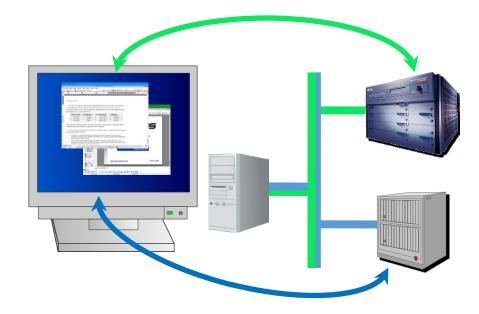
## Use Case #4: Targeted Partner Gateways

- Highly secured external-internal connectivity
- Fine-grained remote access down to file level
- File/URL names resolve based on external network
- Isolation or hierarchy relationships possible on remote hosts / networks



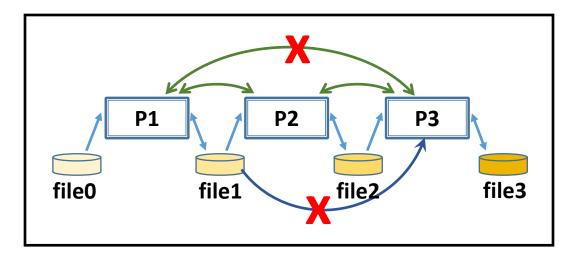
# Use Case #5: Multihomed Desktops and Servers

- A desktop or server system can connect to multiple networks
- Apps run associated with one network
  - app's SL determines network access
- No chance of internal or network-level data leakage

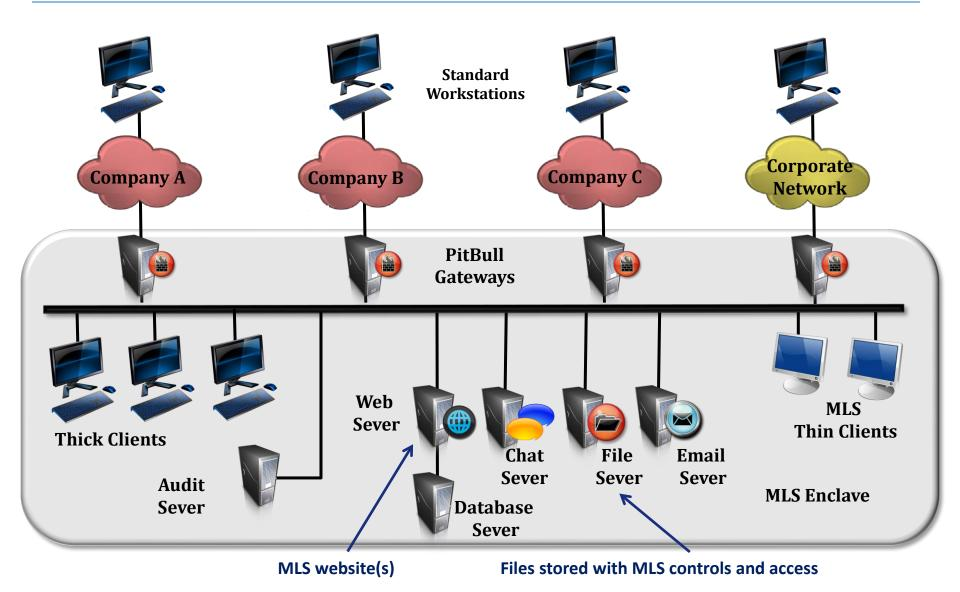


# Use Case #6: Assured Pipelines (APL)

- An assured pipeline is a sequence of steps in processing data that can be assured to always
  - happen in a specified order and
  - never be bypassed
- Steps can include logging, transformations, replacements, analyses, expansions, mergings, etc.

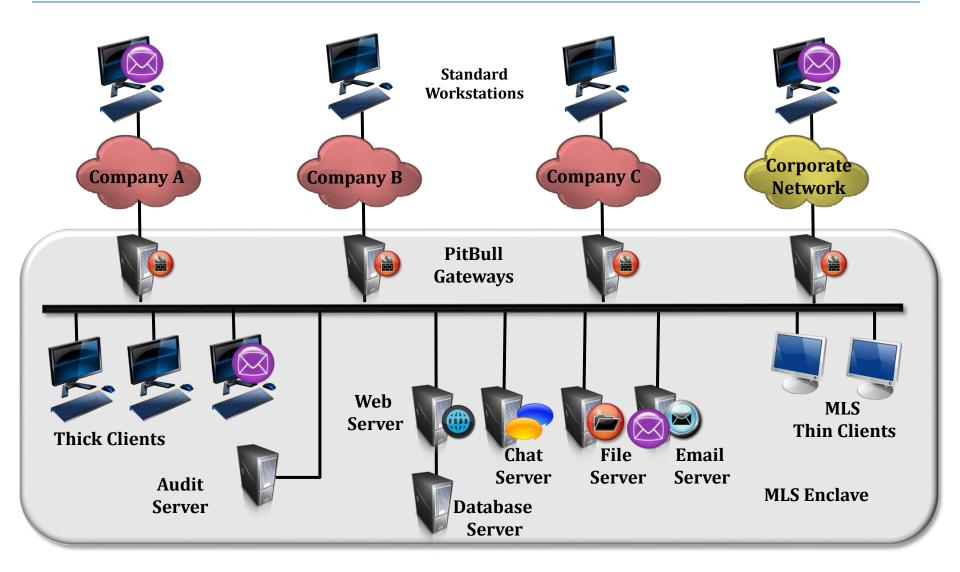


#### Use Case 7: MLS Enterprise Architecture



GENERAL DYNAMICS Mission Systems

### **MLS Email Between Compartments**



# **PitBull Capabilities**



### **PitBull Security Features and Mechanisms**

- Mandatory Access Control (MAC)
  - directory types
- Mandatory Integrity Control (MIC)
- Trusted Computing Base (TCB)
- Privileges (superuser replacement)
- Authorizations (roles)
- Foureyes (2-person login, authorization control)
- Integrity checking
- MLS Networking
- Audit enhancements

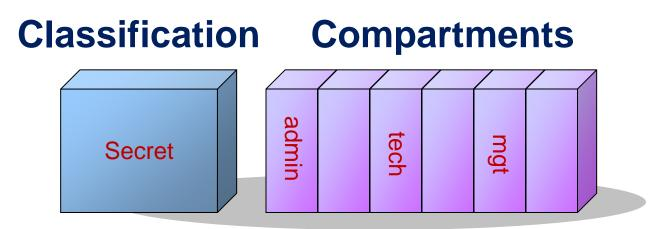
#### **Mandatory Access Control**

- System defines and enforces a system-wide policy
  - as set up by system administrators
  - file owner cannot change MAC settings without being authorized
  - file owner cannot grant access to other users
- System enforces access
  - based on level of security, represented by a sensitivity label (SL)
    - every subject has an SL
    - every object has an SL
  - system compares subject SL with object SL to determine access
  - controls read, write, execute access
  - implements the Bell-LaPadula Model for information flow control
    - read-down, write-equal

#### Sensitivity Labels Structure

#### Classification

- indicates level of security
- maximum of 32,767 classifications
- Compartments or categories
  - compartments restrict users to parts of the system
  - compartments separate programs, divisions, customers, releasabilities
  - compartments can be used alone or in groups
  - maximum number of compartments is 4096



#### MAC Enforced System-wide

- All addressable objects have an SL
  - processes
  - files
  - directories
  - devices
  - shared memory (and all IPC objects)
  - network packets
  - printers
  - window objects (atoms, windows, fonts, graphics, etc.)
- Some objects can have an optional SL range
  - processes (clearance range)
  - directories
  - devices
  - network object (interfaces, subnets, IP addresses, ports)
  - printers

#### Multilevel/Ranged Directories

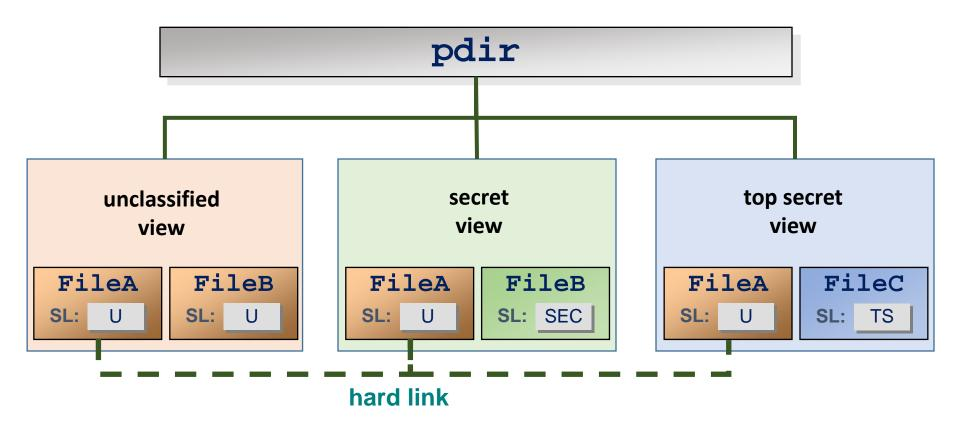
- Directories have two SLs
  - minimum SL (MinSL)
  - maximum SL (MaxSL)
- The labels are called the directory range
- If the labels are the same, the directory is called a single-level directory
- If the labels are different, the directory is called a ranged directory or a multilevel directory
- A process can see file names in the directory if the process SL is at or above the directory minimum
- A process can create/delete files if the process SL is within the directory's SL range
- Because this represents a potential downgrade path
  - these directories should only be used by trusted, MLS applications
  - these directories must not be directly visible to users

#### **Partitioned Directories**

- Partitioned directories are flagged as a special directory type by PitBull
- Partitioned directories let processes at different SLs use the same directory without clashing
- A process can see a file in the partitioned directory only if the file's SL is the same as the process's SL
- Duplicate filenames can be used as long as each file is at a different SL /home/user1/dir1/fileA (secret) /home/user1/dir1/fileA (unclassified)
- Partitioned directories cause a process to have a different view of the directory based on the SL of the process
  - if a process changes its SL, it will see a completely different set of files in a partitioned directory



#### **Sharing Files Across Partitioned Directory**



#### \$ ls pdir

shows three different sets of files depending on the user's SL

### Comparing PitBull Directory Types

- PitBull supports three basic directory types:
  - single-level directories
  - multilevel directories (ranged directories)
  - partitioned directories

Туре	MLS Capability	Read Down?	Read Up?	User Secure?
Single-level	All files are at the same SL	YES	NO	YES
Multilevel	All files are within range of SLs	YES	YES (file names)	NO
Partitioned	Files at any SL	NO (unless pdlinked)	NO	YES

#### **Integrity Concept**

- Some processes and files on the system can be "trusted" more than others
- A high-integrity process should not be "corrupted" by data from a lowintegrity file
- A high-integrity file should not be corrupted by data from a low-integrity process
- This is the basis of the Biba integrity model

#### Mandatory Integrity Control (MIC)

- All processes and all file system objects also have an integrity label (TL)
- Controls read, write, execute access
  - default set for write only
- System enforces access
  - as set up by system administrators
- File owner cannot change MIC settings unless authorized
- File owner cannot necessarily grant access to others unless authorized

Note: the MAC and MIC policies are completely orthogonal

- even if a process has MAC write, it may not have MIC write
- even if a process has MAC read, it may not have MIC read

	MAC (Bell-LaPadula)	MIC (Biba)	
purpose	confidentiality	integrity	
policy	read-down, write-equal	read-up, write-down	
label structure	hierarchical & non-hierarchical	hierarchical only	
directory types	single, multilevel, partitioned	single	
clearance ranges	supported	supported	
special labels	SLSL, SHSL	SLTL, SHTL, NOTL	
override mechanism	priv & FSF(LEF, MAC_EXMPT)	NOTL on either file or process	
kernel policy	MAC on/off	READ on/off , WRITE on/off	
network support	yes	no	
printing support	yes: access & header/footer	no	
X Window support	yes	no	

## Trusted Computing Base (TCB) Goals in PitBull

- Protect OS files from modification
- Protect key directories and files from modification
- Protect dynamically linked libraries from modification and "replacement"
- Protect critical devices from access
- Implement and enforce "modes" of operation
  - operational mode
  - configuration mode

### **Operational and Configuration Modes**

- System operates in one of two modes
  - operational mode
    - for day-to-day, multiuser use
  - configuration mode
    - for critical, security-relevant administration
- Different kernel security flags are enforced for each mode
  - both sets displayed during boot
- When in operational mode, no one, including administrators can:
  - modify kernel security flags for either mode
  - modify TCB objects
    - create
    - delete
    - modify
    - rename
    - change attributes

Note: this is orthogonal to the DAC, MAC, and MIC security policies

#### Least Privilege

- On any system, there are certain operations that are restricted to administrative users or services
  - use a low-numbered network port
  - ignore the permission bits on a file
  - perform a shutdown of the system
  - create a new device file
  - send a signal to a process owned by another user
- The principle of *least privilege* is that a program is given no more privilege than it needs to do its job
- Linux uses a single privilege—root—to bypass security constraints
  - if anything goes wrong, everything goes wrong
  - minor requirements (e.g., using port 80) requires major power (can erase all disks)

#### **PitBull Privileges Overview**

- PitBull has over 100 distinct privileges
- Privileges are associated with processes, not users
  - exists as a process attribute, like the process uid, and implemented as a bit set
- On fork, the child keeps all parent privileges
- On exec, a process loses all privileges
  - getting or keeping privileges on exec is possible
- Enables process to perform otherwise restricted actions. For example:
  - an unprivileged process cannot bind to a privileged port
  - a process with **PV\_ASN\_PORT** can bind to a privileged port

A process with PV\_DAC...

... is treated as if it had all these

**PV\_DAC PV\_DAC\_R PV\_DAC\_W** PV\_DAC\_X PV\_DAC\_O **PV\_DAC\_SIG PV\_DAC\_UID PV\_DAC\_GID** 

#### Administrator Controls Over Privileges

- Administrators determine what privileges a process can use
- Administrators can control which, if any, privileges a programmer or process can pass across an exec
  - system security officers, not programmers, have the final say on how privileges are assigned and used
- Administrators can permanently prevent a process and its children from ever inheriting privileges from any source
  - this restriction cannot be overridden by ANY PitBull mechanism
- Administrators can enable privileges for programs not written for PitBull systems (and thus will not internally enable privileges)
  - 3<sup>rd</sup> party software is completely supported within the PitBull security model



# Authorizations (Roles)

- An authorization is an attribute that can be given to an account to grant access to programs
- Authorizations define a set of functions a user is allowed to do
- Users may have multiple authorizations
- Example:
  - network commands require user to have NETCONFIG authorization
- Site can add custom authorizations



#### Authorization Hierarchy

- Lower-level authorizations can be grouped under a single higher-level authorization
- Authorizations can be in multiple groups
- Groups can contain both groups and individual authorizations
- Users with higher-level authorization pass authorization check for all lower-level authorizations

#### **Authorizations**

- Three kinds of control:
  - execution access
    - command may require user to have a certain authorization to run
  - privilege
    - users with authorization may have more privileges for certain commands
  - functionality
    - commands may perform differently if users have different authorizations

#### Authorizations

- 4 High-level authorizations define roles:
  - Information Systems Security Officer (ISSO)
    - establishes and maintains security policy
  - System Administrator (SA)
    - creates user accounts, groups, etc.
    - installs software packages
  - System Operator (SO)
    - archives file system
    - manages line printer
    - shuts down system
  - Authorization Manager (AUTH)
    - manages authorization subsystem
- These can be changed, expanded, split, and combined by the site security administrators

#### foureyes

- Site can restrict access by users with specific authorizations
- A database of restricted authorizations can be created
  - for each restricted authorization, one or more enabling authorizations are specified
- Enforcement:
  - a user with a restricted authorization attempts to log in
  - after the user enters his account name and password, the system prompts for a second user/password
  - the second account must have at least one of the enabling authorizations to allow the original user to get access to a session on the computer
- Examples
  - ISSO:ISSO
  - SA:ISSO,SA
  - ISSO1:ISSO2
  - HELPDESK:ISSO,SA,SO,HELPDESK

### **Integrity Checking**

- Detect changes to file attributes and content
  - compare current state to an earlier snapshot (database)
- When to run an integrity check
  - automatically during each boot (installation default)
  - after a system crash
  - whenever a violation is suspected
  - as part of system audit
  - as part of software update / distribution
- Options when encountering a discrepancy:
  - fix object
  - update snapshot (database)
  - report and continue

## **Checking File Integrity**

- Options when performing the integrity check
  - repair files (change files to conform to database)
  - update database (change database to conform to file)
  - update only timestamps and checksums in database
  - run in interactive mode and prompt for action (repair, update, ignore)
  - check checksums
  - prepend path name (new root directory for files)
  - specify database file
  - specify directory containing database files to run

## Integrity Checking for System Management

- This functionality can be used for things other than checking for problems
  - <u>creating tar or cpio archives</u>
    - create an integrity database of the files and include it in the archive
    - run the integrity program when extracting/restoring
  - <u>distributing a new software package or release</u>
    - include an integrity database as part of the distribution
    - run the integrity program as part of the installation process
  - making configuration changes on multiple machines
    - define the new configuration as an integrity database
    - distribute the database and run the integrity program to update each system

#### Advanced Secure Networking High-level View

- ASN allows a system to control exactly what network resources each process can use
- ASN prohibits a process from usurping another network function or spoofing a network service
- ASN separates and isolates hosts and networks
- ASN controls all flow between interfaces, hosts, and internal processes
- ASN connects process and file system security with network security

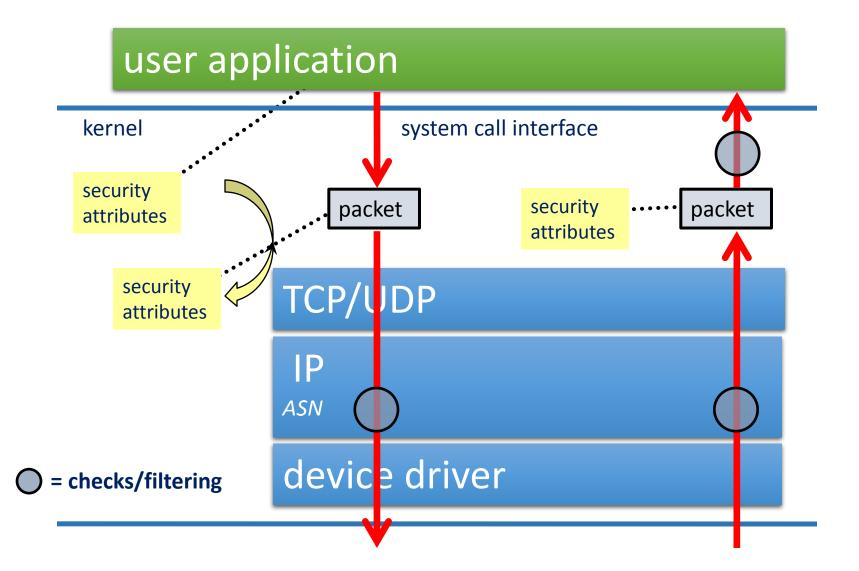
## MAC and Networking

- When packets come in, they are assigned an SL
  - using the SL from the packet header (can be ignored via netrules)
  - using the SL from a matching rule
- When packets go out, they have an SL
  - SL of process that created the packet
  - privileged processes can choose another SL
  - SL can be embedded in the outgoing packet header (based on rules)
- SL ranges exist for all interfaces
  - packets dropped if not within the range of the interface
- SL ranges can exist for any combination of IP addresses, ports, port ranges, and/or protocols
  - packets are dropped if not within the specified restrictions

#### Advanced Secure Networking (ASN)

- Applies security attributes to packets
  - both incoming and outgoing
- Restricts network traffic
  - according to assigned attributes
- Filters traffic based on
  - interface / host / port / protocol
- Adds basic firewall functionality to protect the local machine
- Includes trusted network file system (TNFS)
  - extends security attributes across network-mounted file systems
- Allows polyinstantiation of network ports

#### **ASN Processing**





## Unlabeled Networking Traffic

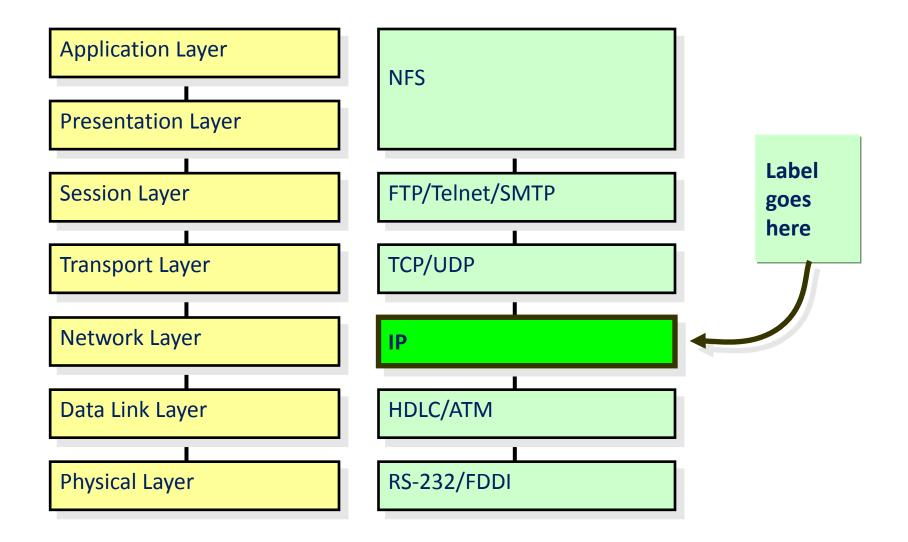
- Used for most Internet traffic because
  - IP label options can confuse some devices
  - IP label options are often dropped by routers
- Incoming
  - ASN assigns label based on default SL specified in the matching netrule
- Outgoing
  - ASN does not insert label into packet
- SL checking (MAC) is still done for both incoming and outgoing packets

#### Labeled Network Traffic

- Used for communications among trusted systems
  - sender and receiver must properly interpret label
- Incoming
  - ASN uses label from the packet's IP label option
  - should only be used if label can be trusted
    - closed network
    - encrypted packet headers
- Outgoing
  - ASN inserts label option into packet's IP header
  - uses the label of originating process



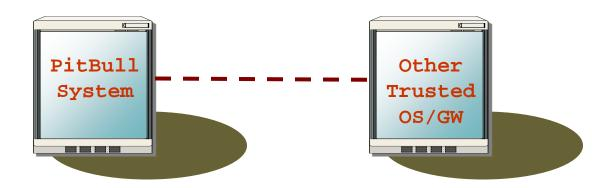
#### **OSI Network Model**





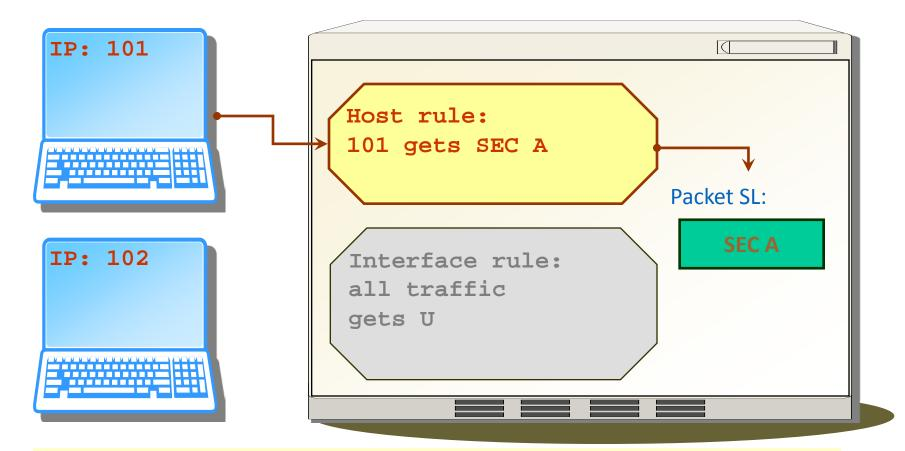
#### **Network Label Protocols**

- For MLS communication between PitBull and non-PitBull machines
- CIPSO
  - Commercial/Common IP Security Option
  - also called CSL, Common Security Label
  - used in both commercial and defense networks
  - PitBull uses domain of interpretation (DOI) 0x1000
- CIPSO does not involve encryption, only passing labels in IP header options

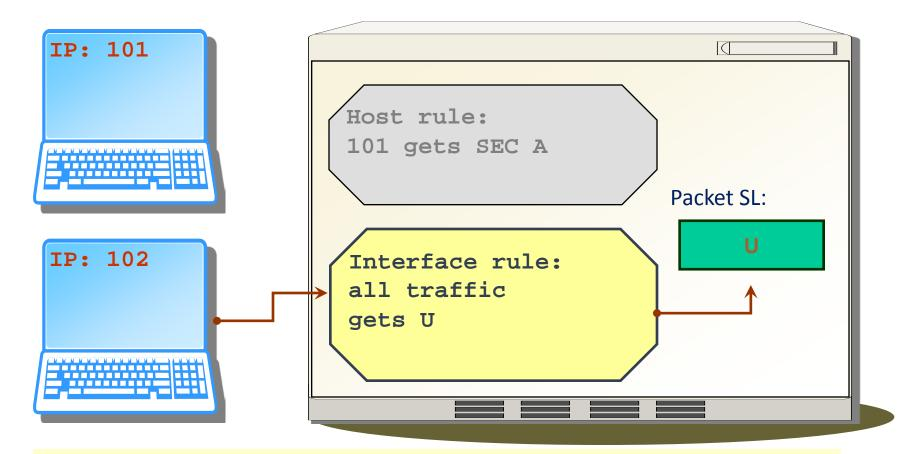


### Routing

- If the system is routing packets
  - interface and incoming host rules apply to the packet on its way in
  - interface and outgoing host rules apply to the packet on its way out
- Allows total separation of networks or limited, fine-grained data flow



Traffic from 101 matches host rule; bypasses interface rule.



Traffic from 102 does NOT match host rule; interface rule used.

### Trusted Network File System (TNFS)

- Remote files systems can be mounted from both PitBull and non-PitBull servers
- For non-PitBull servers, NFS is used and all files on the remote file system pick up the PitBull security attributes of the mount point
- For PitBull servers, TNFS is used and all remote (server) attributes are properly used and manipulated from the client

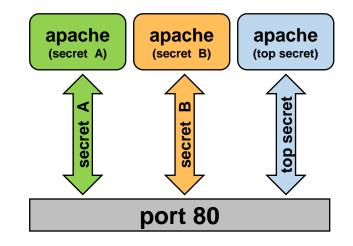
### **Polyinstantiated Ports**

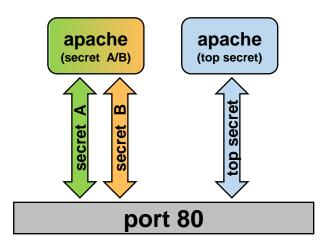
- On standard operating systems, many processes can be using a port, but only one process can listen on a port
- On a PitBull system, a process can listen on a port
  - at a single SL
  - at a range of SLs
- Multiple processes can listen on the same port as long as the associated SLs or SL ranges do not overlap
  - allows multiple copies of the same program to be running simultaneously, each handling traffic at a specific SL or range of SLs

### **Polyinstantiated Port Solution**

- Multiple processes can be listening to the same port at the same time
  - no super server required
  - default behavior for non-PitBull programs

- A single process can be listening at multiple levels
  - any label range can be specified (uses process clearance range)
  - can have multiple super servers, each servicing a label range (e.g., secret, top secret)





### **PitBull Audit Modifications**

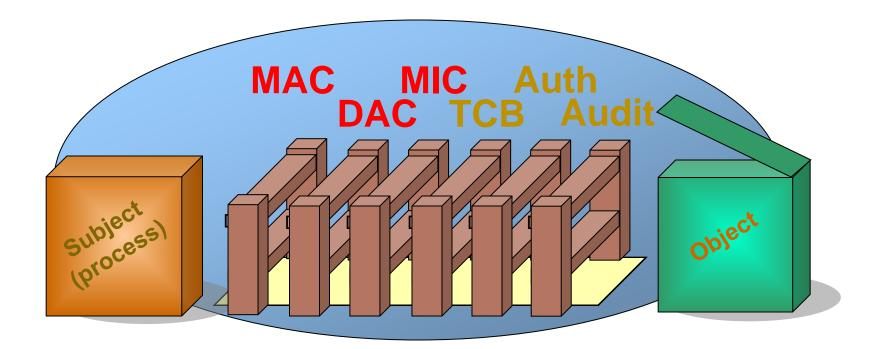
- Audit trail content expanded
  - more kinds of events
  - more information for all events (SLs, privs, etc.)
- More audit configuration information
  - new command run at system boot to turn on PitBull audit rules
  - new rules added to the system audit configuration directory
- Authorizations added for audit management
  - seven separate audit authorizations added for
    - starting audit daemon, printing audit reports, getting audits stats, etc.
- New protections added for audit files
  - if a file is marked as being an audit file
    - AUDIT READ privilege required to read file
    - AUDIT WRITE privilege required to write or delete file
- Privilege required for a non-kernel process to add an audit record

### **General vs Targeted Access Control Mechanisms**

- General mechanisms—apply to all objects
  - discretionary access control
  - mandatory access control
  - mandatory integrity control
- Targeted mechanisms apply to certain classes of objects
  - TCB protection
  - program access protection
  - audit subsystem protection
- All access control mechanisms and policies are orthogonal
  - each policy is entirely independent of the others
- All access control mechanisms have separate override mechanisms
  - a process can be given the right to override one mechanism while remaining subject to all the others

### **PitBull Access Control Mechanisms**

- All general security hurdles must be passed to get access to an object
- All applicable targeted security hurdles must also be passed to get access to an object



### **Overall PitBull Security Goal**

- Overall Goal of PitBull security:
  - limit damage by rogue programs
  - limit damage by administrators and rogue users
  - control data flow
- How PitBull does that:
  - compartmentalizes system (MAC)
  - grants processes minimal privileges
  - grants users minimal authorizations
  - protects TCB

# **Multilevel Desktops**



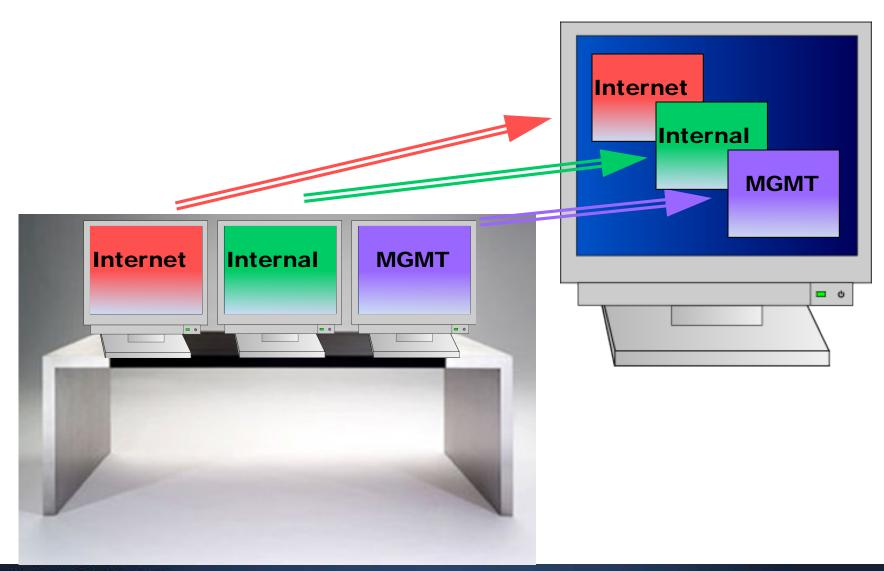
### **Multilevel Desktops**

- PitBull solves the multiple box problem
- PitBull networking, OS, and X Window security create an integrated MLS desktop environment
- Cut-and-paste between windows is fully supported
  - Can be limited based on roles of users



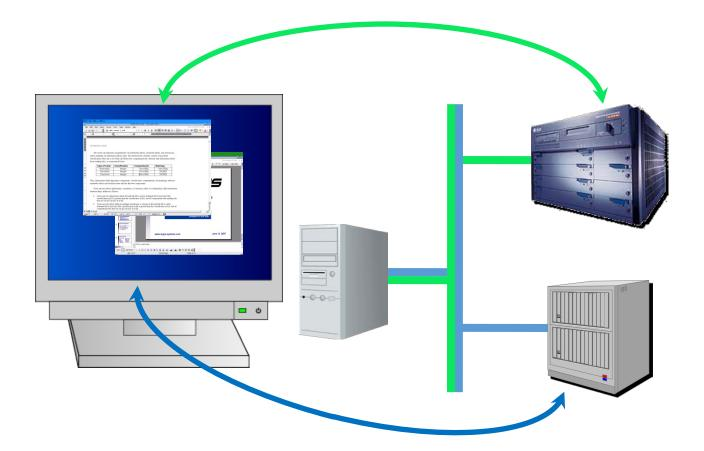


### Consolidating user hardware



GENERAL DYNAMICS Mission Systems

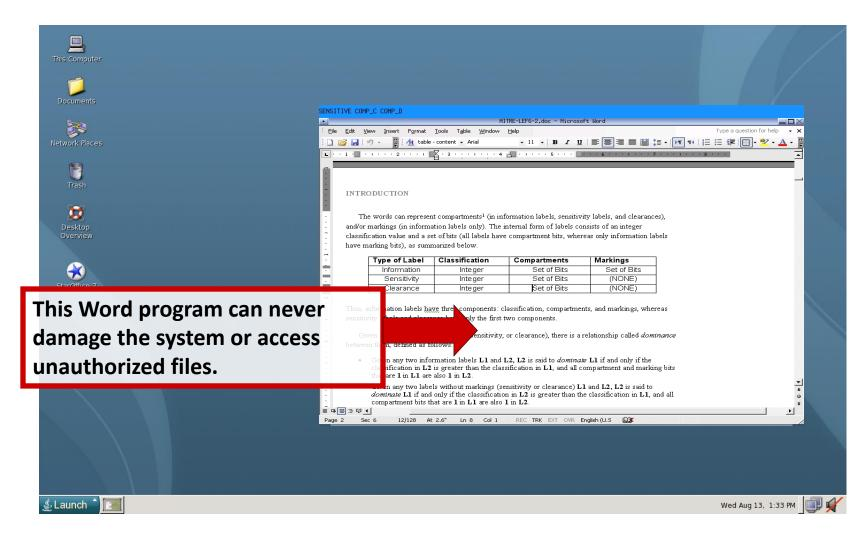
### MLS From Desktop to OS to Network



### Example uses of a secure desktop

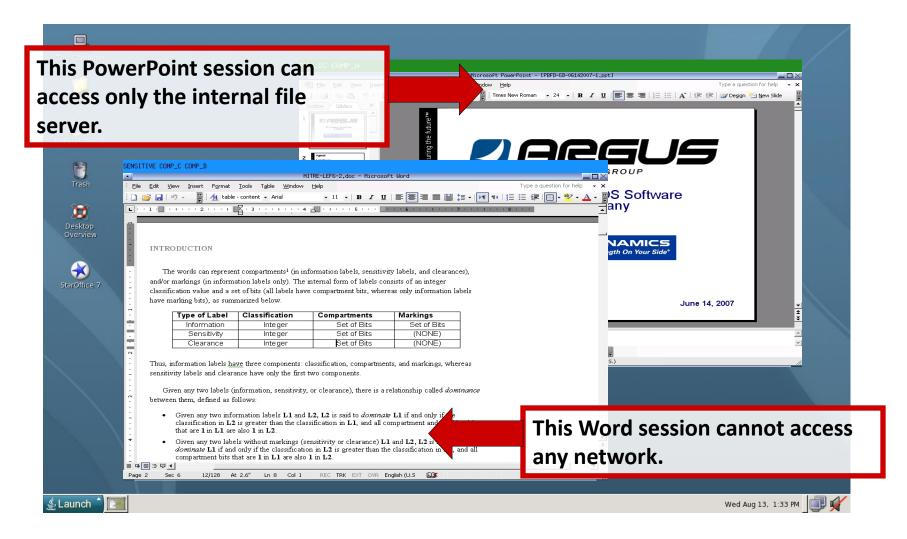
- Simultaneous browser sessions securely open to internal and external web servers
- External servers accessible for copying information into sensitive documents with no danger of system attack or data leakage to outside networks
- Documents of different security levels simultaneously viewed and edited without danger of accidentally releasing restricted data
- Using the system as a personal desktop while the system is supporting administrative and infrastructure services

### Example #1: Operating system protection



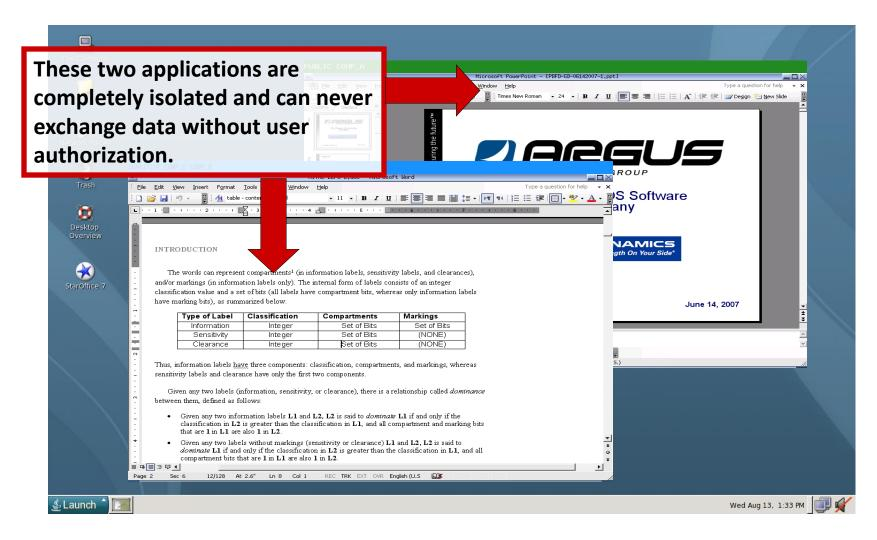
#### Markings are for demonstration purposes only

### Example #2: Network protection



#### Markings are for demonstration purposes only

### Example #3: Application isolation



#### Markings are for demonstration purposes only

# More about PitBull



### Compatibility Issues – Program Integration

- PitBull is binary and source compatible with RHEL
  - enhanced API and ABI
- Any program without a kernel module can be made to work on PitBull
  - all can be made more secure
  - some can be made very secure
- Most programs with a kernel component can be made to work
- PitBull software can be compiled on non-PB systems
  - requires only header files and libraries



### Compatibility Issues – Non-PitBull Systems

- PitBull systems integrate seamlessly into networks
- A PitBull system can impose security on non-PB systems
  - you specify the security of network interfaces and hosts
- A PitBull system can connect a remote port, host, subnet, or network interface with its file system security policy
- PitBull supports both NFS and TNFS



### Compatibility Issues – User Apps

- Linux applications and X Window apps will work on PitBull
  - StarOffice, etc.
- In general, all RHEL device drivers work on PitBull
  - it is possible that some driver might be found that exercises an incompatibility
- Software packages with kernel components may have problems
  - PitBull uses a modified cred structure
  - PitBull doesn't use UID 0 (superuser) as a kernel override mechanism
- A VM running Windows can be run on PitBull
  - VM networking will be controlled by PitBull
- Microsoft<sup>®</sup> apps can use WINE for PitBull compatibility
  - Crossover from CodeWeavers supports MS Office<sup>®</sup>



### Software Development Issues

- PitBull extends the RHEL API
  - new system calls and libraries
  - extended functionality in existing system calls
- Software for PitBull can be compiled on non-PitBull systems
- Main topics programmers need to know:
  - programming issues related to privilege
  - label manipulation library calls
  - secure programming practices
- An advanced training course is available for software developers writing programs to be run on PitBull

### What to Tell New Software Developers

- PitBull is a form of Red Hat Enterprise Linux (RHEL)
- The API and ABI for PitBull are backwards compatible
  - Software that compiles on RHEL will compile on PitBull
  - Standard software development tools for RHEL are fine for PitBull
- Files on a PitBull system have many more attributes than just user, group, and permission bits
- Processes on a PitBull system have many more attributes
- If a process is not going to work at multiple security levels, then PitBull for the most part can be ignored
- PitBull doesn't have superuser
  - if you need UID 0 / root capabilities, you'll need to use privileges
  - running admin tools from the shell require authorization, not root
  - you can use STAP (systemtap) to find privileges that a COTS program needs

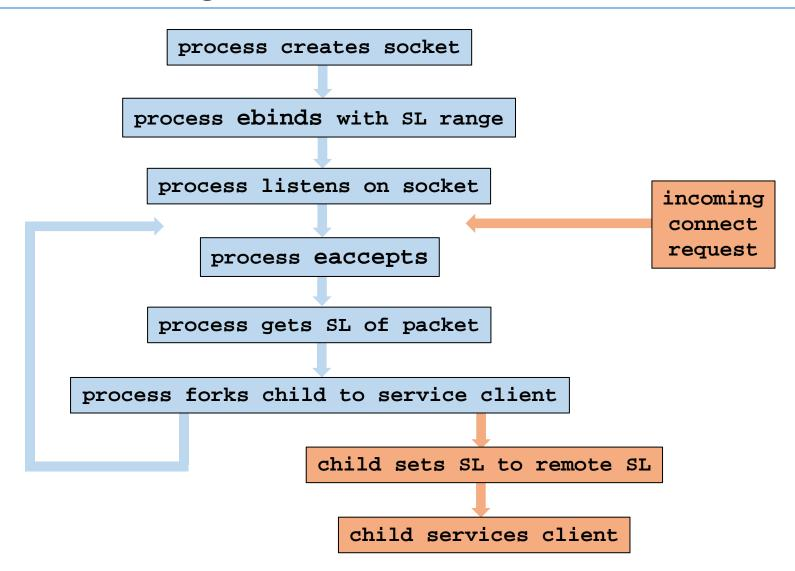
### Polyinstantiation

- Sometimes a third-party program needs to be run at (or accessible by) multiple security levels
- Programs are frequently designed with the assumption that only one instance will be run at a time:
  - hard coded configuration files
  - hard coded network ports
  - hard coded temporary file names
  - hard coded log file names
- PitBull solves this problem by polyinstantiating network ports and directories
- Multiple instances of COTS programs at different SLs can be run simultaneously on PitBull systems without any modification to the programs or their configuration files
  - two different processes simultaneously can be listening on the same port and writing to the same file without any conflict

### How to Build an MLS Network Server

- A privileged daemon (DP) sets its clearance range from SL1 to SL2
  - e.g., SEC to SEC A B C
- DP listens on port number X
  - it will capture all incoming connection requests for port X from remote clients that are within the SL1 to SL2 range
- When the connection is made from a remote client running at SL3, DP forks a child (DC) to handle the request
- DP goes back and waits for the next connection request
- DC gets the label (SL3) off the connection request
- DC changes its label to SL3, throws away its privileges, then services the request
  - all communication will be at SL3 since client and server are both at that SL
  - DC can read files that SL3 dominates
  - DC can only write into SL3 files and uses SL3 partitioned directory files
- Example: network time server

### **MLS Networking Flow Chart**



### **PitBull Training Courses**

- PitBull Introductory Training course
  - 3-days, lecture and hands-on
- PitBull Software Developer Training course
  - 2-days, lecture and hands-on
  - PitBull Introductory Training is a prerequisite
- PitBull Web App Developer Training course
  - 1-day, lecture and hands on
  - PitBull Introductory Training is a prerequisite
  - written and conducted once, still being refined
- PitBull Administrator Training course
  - 3-days, lecture and hands on
  - PitBull Introductory Training is a prerequisite
  - in development
  - when available, PitBull Introductory will be cut to 2 days

## Key "Only" Points about PitBull

- Security only
  - no new functionality is added
- Software only
  - no hardware components
- Linux only
  - but interoperable with other systems
- Operating system only
  - no encryption, firewall, access control



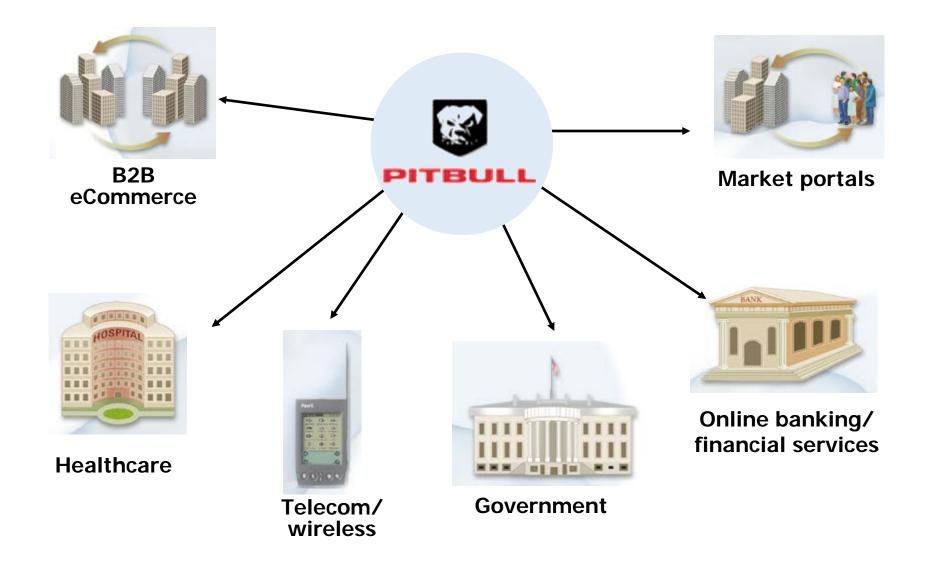




### Why PitBull?

- It's REAL
  - It has been deployed in operational environments for over 25 years.
- It's FUNCTIONAL
  - It has been evaluated at EAL4 under LSPP. Networking is fully integrated. Unmatched features.
- It's EASY
  - Installation is trivial. Lock down scripts and tools are included. Training is available.
- It's COMPATIBLE
  - All applications work without modification.

### Where is PitBull needed?



### **Environments Ideal for PitBull Security**

- Electronic Commerce
- Internet Banking
- Financial Services
- Multinational Commands
- ASP/CSP/ISP Servers
- Transaction Database Servers
- Medical/Health Services
- Secure Web Servers
- PKI / Certificate Authorities
- Trusted Firewalls



# **Questions and Answers**



## **GENERAL DYNAMICS**



